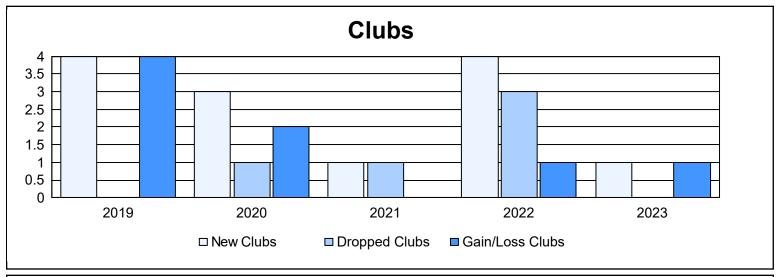
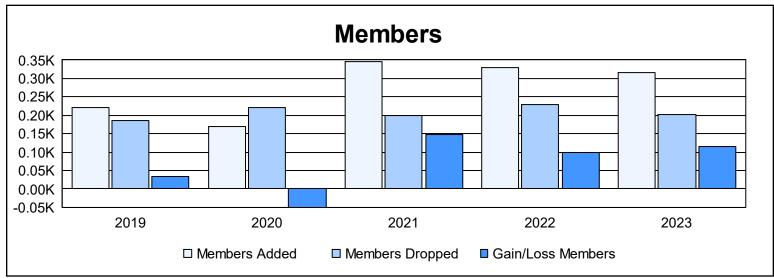
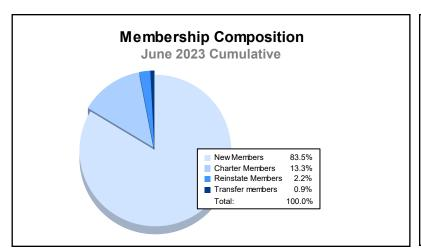
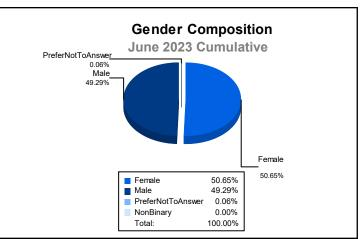
District D 3 As of June 2023 Cumulative

Year	New Clubs	Dropped Clubs	Gain/ Loss Clubs	New Members	Charter Members	Reinstate Members	Transfer Members	Total Member Added	Total Members Dropped	Gain/ Loss Members
2018-2019	4	0	4	112	100	2	6	220	186	34
2019-2020	3	1	2	65	93	11	1	170	220	-50
2020-2021	1	1	0	251	44	39	13	347	199	148
2021-2022	4	3	1	209	116	1	3	329	229	100
2022-2023	1	0	1	264	42	7	3	316	202	114
Average	3	1	2	180	79	12	5	276	207	69









MBR0065 Page 2 of 2 12/8/2023 4:43:41PM